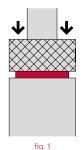
Tips for use

General

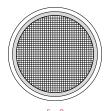
After installation the entire content of the tank must be flushed through once before use. This should be done after the water in the tank has come up to temperature. The light ring on the tap will glow red whilst the tank is heating up, and will turn off once the water is up to temperature. The Quooker supplies instant boiling water and has been fitted with a number of safety features detailed below. Nevertheless, users should take care when operating the tap and should avoid exposing objects to the Quooker which are not heat-resistant. If the entire content of boiling water is used in one go, it takes between 10 and 20 minutes for the water to reach boiling temperature again, depending on the tank type.



Tap protection (fig. 1)

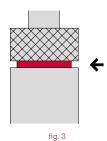
All Quooker taps are fitted with a childproof double-push-and-turn handle.

A light ring lights up when the tap is dispensing water. The pull out hose on the Flex tap is fitted with an additional safety feature called the 'boiling-water stop', which ensures that no boiling water will be dispensed when the hose is pulled out.



Descaling the aerator (fig. 2)

We recommend that you descale the aerator at the tip of the spout regularly, depending on the hardness of water in your area. To descale the aerator, unscrew the tap nozzle, remove the aerator and soak it in a vinegar-water solution for a while. This prevents blockage and irregular spraying from the tap.



Light ring (fig. 3)

The Nordic single tap, Fusion and Flex have been fitted with a light ring which illuminates when the water in the tank is heating up. When the Quooker is not being used, the light will come on several times an hour for a short while. As soon as boiling water is dispensed from the tap, the light will come on quickly and stay on until all the water in the tank is up to temperature again. If the light ring is flashing, the tank is not heating the water and will require a reset. To reset the system, switch off the tank via the Q-shaped on/off switch on the top, wait a couple of minutes and then switch it on again. If it continues to flash, please contact the manufacturer.



Adjusting the mixer tap water temperature (only Quooker COMBI) (fig. 4)

The temperature of the mixer tap water can be adjusted between 40 and 60 °C by turning the grey knob on the mixing valve towards 'K' for cold or 'W' for warm.





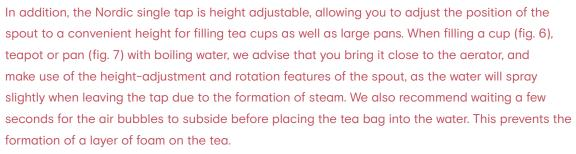
On/off switch (fig. 5)

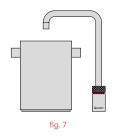
The standby consumption of the Quooker is only about 10 watts per day. Nevertheless you may switch off the tank if you are away from home for a period of time. To do this, press the Q-shaped on/off switch at the top of the tank. Then open the tap and run the water until it goes cold. Upon your return, switch the tank back on. Once the water is up to temperature, the light on top of the tank will slowly fade in and out. We advise flushing through the tank's entire content of boiling water once before use.



Use (fig. 6 and 7)

All Quooker taps have an insulated spout which also rotates 360 degrees. Except the Flex tap, which has an insulated spout which rotates 270 degrees.





HiTAC® water filter

The Quooker boiling water tank is fitted with a HiTAC® active carbon filter. This filter removes sediment, chlorine, pesticides and other contamination. As the activated carbon in the filter does its work at a temperature of over 100°C, the filter remains sterile at all times. We advise changing the filter once every 3 – 5 years, depending on your water hardness. You can order the filter directly from Quooker.

Warranty and service

The warranty period is two years and covers parts and labour. It does not cover issues relating to insufficient limescale management. In the event of a fault, please check the socket and plug fuse to ensure they have not failed and press the on/off switch on top of the tank to check whether the tank is switched on. If the issue remains, please contact your supplier.

Liability

The Quooker boiling-water tap has been manufactured to the highest quality and design standards. In accordance with the warranty conditions, the manufacturer does not accept liability for any adverse consequences of using the Quooker.

